

SOLAR SSIG 12 120

MODEL SSIG 12 120

VOLTAGE 12

CAPACITY 120Ah @ 100Hr MATERIAL Polypropylene

BATTERY Deep-Cycle Flooded/Advanced Lead Acid Battery

COLOR Maroon

WATERING No Watering System Available





12 VOLT

PHYSICAL SPECIFICATIONS

MODEL NAME	TERMINAL TYPE D	DIMENSIONS ^B INCHES (mm)		WEIGHT ^E LBS. (kg)	HYDROLINK OR SPWK	HANDLES	
2010 10 100		LENGTH	WIDTH	HEIGHT ^c	(0-)		
SSIG 12 120	9	12.84 (326)	6.60 (168)	9.74 (247)	55 (25)	N/A	Molded Plastic

ELECTRICAL SPECIFICATIONS

VOLTAGE	CAPACITY A AMP-HOURS (Ah)				ENERGY (kWh)	
10	10-Hr	20-Hr	48-Hr	72-Hr	100-Hr	100-Hr
12	99	107	111	116	120	1.44

CHARGING INSTRUCTIONS

CHARGER VOLTAGE SETTINGS (AT 77°F/25°C)				
SYSTEM VOLTAGE	12V	24V	48V	
Maximum Charge Current (% of C ₂₀ Rate)*		13%		
Maximum Absorption Phase Time (hours)		4		
Absorption Voltage **	14.70	29.40	58.80	
Float Voltage	13.50	27.00	54.00	
Equalization Voltage	16.20	32.40	64.80	

Do not install or charge batteries in a sealed or non-ventilated compartment. Constant under or overcharging will damage the battery and shorten its life as with any battery.

RECYCLE RESPONSIBLY







CHARGING TEMPERATURE COMPENSATION

ADD	SUBTRACT
0.005 volt per cell for every 1°C below 25°C 0.0028 volt per cell for every 1°F below 77°F	0.005 volt per cell for every 1°C above 25°C 0.0028 volt per cell for every 1°F above 77°F

OPERATIONAL DATA

OPERATING TEMPERATURE	SELF DISCHARGE
-4°F to 113°F (-20°C to +45°C). At temperatures below 32°F (0°C) maintain a state of charge greater than 60%.	5 – 15% per month depending on storage temperature conditions.

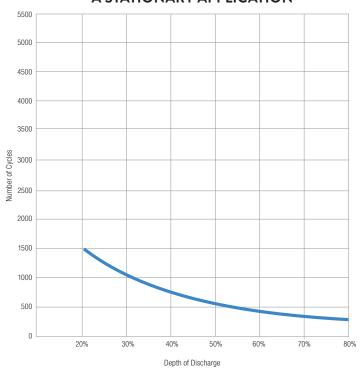
STATE OF CHARGE MEASURE OF OPEN-CIRCUIT VOLTAGE

PERCENTAGE CHARGE	SPECIFIC GRAVITY	CELL	12 VOLT
100	1.277	2.122	12.73
90	1.258	2.103	12.62
80	1.238	2.083	12.50
70	1.217	2.062	12.37
60	1.195	2.040	12.24
50	1.172	2.017	12.10
40	1.148	1.993	11.96
30	1.124	1.969	11.81
20	1.098	1.943	11.66
10	1.073	1.918	11.51

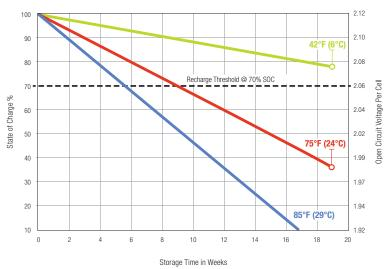
^{*}If charging time is limited contact Trojan Technical Support for assistance.

**In cases where controller has a bulk voltage setting, use absorption voltage setting above.

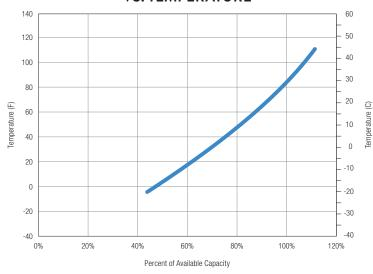
DOD VS CYCLE LIFE IN A STATIONARY APPLICATION



SELF DISCHARGE VS. TIME*



PERCENT CAPACITY VS. TEMPERATURE



EXPECTED LIFE VS. TEMPERATURE

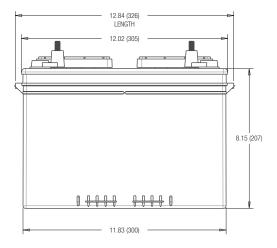
Chemical reactions internal to the battery are driven by voltage and temperature. The higher the battery temperature, the faster chemical reactions will occur. While higher temperatures can provide improved discharge performance the increased rate of chemical reactions will result in a corresponding loss of battery life. As a rule of thumb, for every 10°C increase in temperature the reaction rate doubles. Thus, a month of operation at 35°C is equivalent in battery life to two months at 25°C. Heat is an enemy of all lead acid batteries, FLA, AGM and gel alike and even small increases in temperature will have a major influence on battery life.

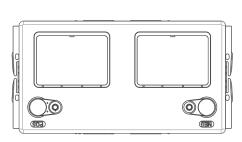
*PERIODIC CHARGE

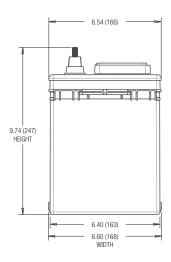
FREQUENCY

Provide a periodic freshening charge to maintain a SOC greater than the threshold of 70%.

BATTERY DIMENSIONS (shown with WNT)







TERMINAL CONFIGURATIONSD

9	WNT	WINGNUT TERMINAL
Camilla V		Terminal Height Inches (mm) 1.50 (38) Torque Values: in-lb (Nm) 95 – 105 (11 – 12) Bolt Size 5/16" – 18

- The amount of amp-hours (Ah) a battery can deliver when discharged at a constant rate at 86°F (30°C) for all rates and maintain a voltage above 1.75 V/cell. Capacities are based on peak performance.
 Dimensions may vary depending on type of handle or terminal. Batteries should be mounted with 0.5 inches (12.7 mm) spacing minimum.
- C. Height taken from bottom of the battery to the highest point on the battery. Heights may vary depending on type of terminal.
 D. Terminal images are representative only.
 E. Weight may vary.







Designed in compliance with applicable BCI, DIN, BS and IEC standards. Tested in compliance to BCI and IEC standards.

