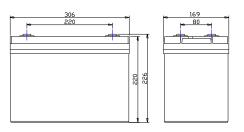


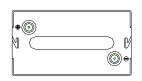
## **Specifications**

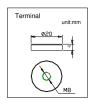
Noi	ninal Voltage	6V			
Rated Cap	pacity (20 hour rate)	200AH			
	Total Height	226mm(8.90 inches)			
	(with terminals)				
Dimension	Height	220mm(8.66inches)			
	Length 306mm(12.05	306mm(12.05inches)			
	Width	169mm(6.65inches)			
	Weight Approx.30.0 kg (66.14				

## **Characteristics**

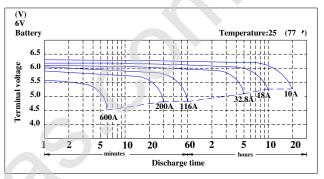
Voltage)	Float	6.8V 6.9V/77 '(25 )					
Charging (Constant	Cycle	Initial Charging Current 40A Or Small 7.25V 7.45V/77 '(25 )					
(Minutes	(Minutes to 5.25V at 80 '(27 ) @ 75Amps			100Min			
Reserve Capacity			@ 25Amps	400Min			
	ischarge 7 '(25 )	2000A (5s)					
Standard	Terminal	M8					
77 '(25 )		Capacity a	64%				
Self-Discharge		Capacity a	82%				
Capacity affected by Temperature (20 hour rate)		Capacity a	91%				
		5 '(-15 )	65%				
		32 ′(0 )	85%				
		77 '(25	100%				
		104 '(40	102%				
Internal I	Resistance	Full charg	1.7mΩ				
77 '(25 )		5 hour ra	165AH				
-	city	10 hour ra	180AH				
		20 hour ra	200AH				



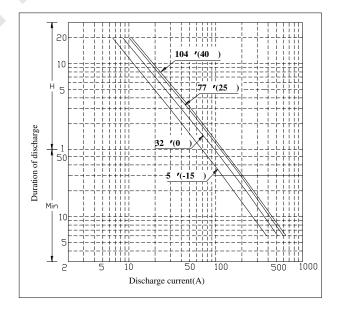




## Discharge characteristics 77 (25



## **Duration of discharge vs. Discharge current**



# Constant Current Discharge Rating Amperes @ 77 '(25 )

Cut off voltage V/cell	30M	45M	1H	2Н	3Н	5H	8H	10H	12H	20H	24H
1.75V	186	138	113.7	61.2	45.3	31.7	21.8	18.00	15.33	10.00	8.37