

# **MOTIVE 27-GEL**

MODEL 27-Gel

VOLTAGE 12

CAPACITY 91Ah @ 20Hr MATERIAL Polypropylene

BATTERY VRLA GEL / Non-Spillable / Maintenance-Free

COLOR Maroon (case) Grey (cover)

WATERING No Watering Required





## **12 VOLT**

#### **PHYSICAL SPECIFICATIONS**

BCI	MODEL NAME	TERMINAL TYPE E	DIMENSIONS © INCHES (mm)			WEIGHT F LBS. (kg)	INSTALLATION ORIENTATION
27 27-GEL	_	LENGTH	WIDTH	HEIGHT D		Horizontal	
	27-GEL	7	12.73 (323)	6.38 (162)	9.26 (235)	62 (28)	and Vertical

#### **ELECTRICAL SPECIFICATIONS**

VOLTAGE	CAPACITY A MINUTES	CAPACITY <sup>B</sup> AMP-HOURS (Ah)		ENERGY (kWh)	INTERNAL RESISTANCE (mΩ)	SHORT CIRCUIT CURRENT (amps)		
10	@ 25 Amps	5-Hr	10-Hr	20-Hr	100-Hr	100-Hr		
12	179	76	84	91	100	1.20	_	_

#### **CHARGING INSTRUCTIONS**

CHARGER VOLTAGE SETTINGS (AT 77°F/25°C)						
SYSTEM VOLTAGE	12V 24V		36V	36V 48V		
Maximum Charge Current (A)	13% of C <sub>20</sub>					
Absorption Voltage (2.40 V/cell)	14.40	28.80	43.20	57.60		
Float Voltage (2.25 V/cell)	13.50	27.00	40.50	54.00		

Do not install or charge batteries in a sealed or non-ventilated compartment. Constant under or overcharging will damage the battery and shorten its life as with any battery.

#### **CHARGING TEMPERATURE COMPENSATION**

ADD	SUBTRACT		
0.003 volt per cell for every 1°C below 25°C 0.0017 volt per cell for every 1°F below 77°F	0.003 volt per cell for every 1°C above 25°C 0.0017 volt per cell for every 1°F above 77°F		

#### **OPERATIONAL DATA**

OPERATING TEMPERATURE	SELF DISCHARGE
-4°F to 113°F (-20°C to +45°C). At temperatures below 32°F (0°C) maintain a state of charge greater than 60%.	Less than 3% per month depending on storage temperature conditions

#### **RECYCLE RESPONSIBLY**



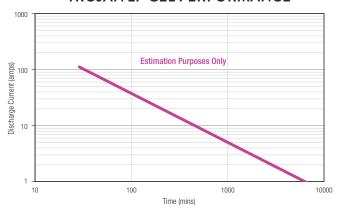




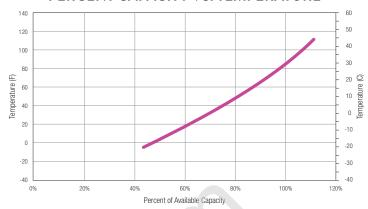
#### **STATE OF CHARGE** MEASURE OF OPEN-CIRCUIT VOLTAGE

PERCENTAGE CHARGE	CELL	12 VOLT
100	2.14	12.84
75	2.11	12.66
50	2.06	12.36
25	2.00	12.00
0	1.97	11.82

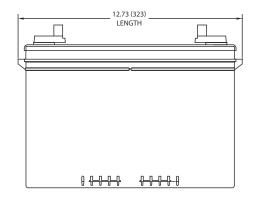
#### **TROJAN 27-GEL PERFORMANCE**

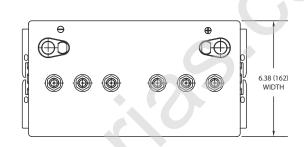


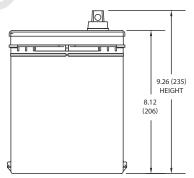
#### PERCENT CAPACITY VS. TEMPERATURE



### **BATTERY** DIMENSIONS (shown with UT)







#### TERMINAL CONFIGURATIONS

7	UT	UNIVERSAL TERMINAL
	3	Terminal Height Inches (mm) 1.10 (28)  Torque Values in-lb (Nm) 95 – 105 (11 – 12)  Bolt 5/16" – 18

- The number of minutes a battery can deliver when discharged at a constant rate at 80°F (27°C) and maintain a voltage above 1.75 V/cell.
- Capacities are based on peak performance.

  The amount of amp-hours (Ah) a battery can deliver when discharged at a constant rate at 80°F (27°C) and maintain a voltage above 1.75 V/cell. Capacities are based on peak performance.

  Dimensions are based on nominal size. Dimensions may vary depending on type of handle or terminal. Batteries to be mounted with .5 inches
- (12.7 mm) spacing minimum.
- D. Dimensions taken from bottom of the battery to the highest point on the battery. Heights may vary depending on type of terminal.
- Terminal images are representative only.
  Weight may vary.









Designed in compliance with applicable BCI, DIN, BS and IEC standards. Tested in compliance to BCI and IEC standards.

