

DATA SHEET

L16E-AC

MODEL	L16E-AC with Bayonet Cap
VOLTAGE	6
MATERIAL	Polypropylene
DIMENSIONS	Inches (mm)
BATTERY	Deep-Cycle Flooded/Wet Lead-Acid Battery
COLOR	Maroon
WATERING	HydroLink™ Watering System



6V

PRODUCT + PHYSICAL SPECIFICATIONS

BCI Group Size	Туре	Voltage	Cell(s)	Terminal Type ⁶	Dimensions ^c Inches (mm))	Weight Lbs. (kg)
					Length	Width	Height ^F	
903	L16E-AC	6	3	7	12.14 (308)	6.85 (174)	16.41 (417)	99 (45)

ELECTRICAL SPECIFICATIONS

Cranking Pe	erformance	Capacity	^A Minutes	Capacity [®] Amp-		Capacity [®] Amp-Hours (AH) Energy (I		Energy (kWh)	Internal Resistance (m Ω)	Short Circuit Current (amps)
C.C.A. ^D @0°F(-18°C)	C.A. ^E @32°F (0°C)	@ 25 Amps	@ 75 Amps	5-Hr	10-Hr	20-Hr	100-Hr	100-Hr		
	—	766	185	303	340	370	411	2.47	—	—

CHARGING INSTRUCTIONS

Charger Voltage Settings (at 77°F/25°C)							
System Voltage	6 V	12V	24V	36V	48V		
Bulk Charge	7.41	14.82	29.64	44.46	59.28		
Float Charge	6.75	13.50	27.00	40.50	54.00		
Equalize Charge	8.10	16.20	32.40	48.60	64.80		
Do not install or share batteries in a scaled or non-ventilated compartment. Constant under or every barring will damage the battery and shorten its life as with any battery							

Do not install or charge batteries in a sealed or non-ventilated compartment. Constant under or overcharging will damage the battery and shorten its life as with any battery.

CHARGING TEMPERATURE COMPENSATION

Add	Subtract		
0.005 volt per cell for every 1°C below 25°C	0.005 volt per cell for every 1°C above 25°C		
0.0028 volt per cell for every 1°F below 77°F	0.0028 volt per cell for every 1°F above 77°F		

OPERATIONAL DATA

Operating Temperature		Self Discharge		
	-4°F to 113°F (-20°C to +45°C). At temperatures below 32°F (0°C) maintain a state of charge greater than 60%.	5 – 15% per month depending on storage temperature conditions.		

STATE OF CHARGE MEASURE OF OPEN-CIRCUIT VOLTAGE

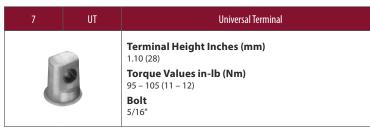
Percentage Charge	Specific Gravity	Cell	6 Volt
100	1.277	2.122	6.37
90	1.258	2.103	6.31
80	1.238	2.083	6.25
70	1.217	2.062	6.19
60	1.195	2.040	6.12
50	1.172	2.017	6.05
40	1.148	1.993	5.98
30	1.124	1.969	5.91
20	1.098	1.943	5.83
10	1.073	1.918	5.75



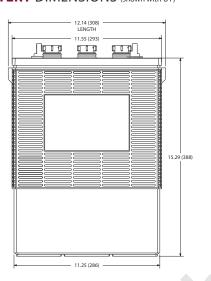




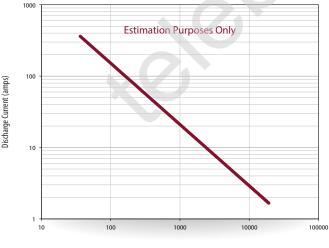
TERMINAL CONFIGURATIONS⁶



BATTERY DIMENSIONS (shown with UT)



TROJAN L16E-AC PERFORMANCE



Time (mins)

PERCENT CAPACITY VS. TEMPERATURE

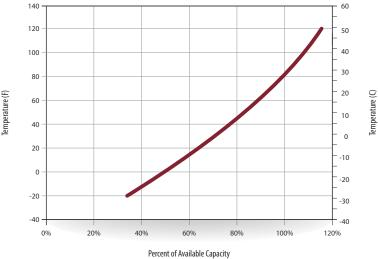
6.85 (174) WIDTH

6.60 (168)

. 16.41 (417) HEIGHT

L16E-AC DS 2016_0627

P (OP) O



The number of minutes a battery can deliver when discharged at a constant rate at 80°F (27°C) and maintain a voltage above A.

B.

1.75 V/cell. Capacities are based on peak performance. The amount of amp-hours (AH) a battery can deliver when discharged at a constant rate at 80°F (27°C) and maintain a voltage above 1.75 V/cell. Capacities are based on peak performance. Dimensions may vary depending on type of handle or terminal. Batteries should be mounted with 0.5 inches (12.7 mm) spacing C. minimum.

D. C.C.A. (Cold Cranking Amps) - the discharge load in amperes which a new, fully charged battery can maintain for 30 seconds at 0°F

(-18°C) at a voltage above 1.2 V/cell.
CA. (Cranking Amps) - the discharge load in amperes which a new, fully charged battery can maintain for 30 seconds at 32°F (0°C) at a voltage above 1.2 V/cell. This is sometimes referred to as marine cranking amps @ 32°F or M.C.A. @ 32°F.
Height taken from bottom of the battery to the highest point on the battery. Heights may vary depending on type of terminal. F

F.

G. Terminal images are representative only



800.423.6569 / +1.562.236.3000 / trojanbattery.com

POS

 (\bigcirc)

© 2016 Trojan Battery Company, LLC. All rights reserved. Trojan Battery Company is not liable for damages that may result from any information provided in or omitted from this publication, under any circumstances. Trojan Battery Company reserves the right to make adjustments to this publication at any time, without notice or obligation.