

DATA SHEET

RANGER 160

MODEL	Ranger 160 with Master Vent
VOLTAGE	8
MATERIAL	Polypropylene
DIMENSIONS	Inches (mm)
BATTERY	Deep-Cycle Flooded/Wet Lead-Acid Battery
COLOR	Maroon
WATERING	HydroLink™ Watering System



8 VOLT

PHYSICAL SPECIFICATIONS

BCI	MODEL NAME	VOLTAGE	CELL(S)	TERMINAL TYPE ^G	DIMENSIONS ^c INCHES (mm)		WEIGHT ^H LBS. (kg)
00011	DANCED 100	0	Α	0	LENGTH WIDTH	HEIGHT F	76 (24)
GC8H RANGER 160	KANGER TOU 8 4	2	10.21 (259) 7.10 (180)	11.90 (302)	76 (34)		

ELECTRICAL SPECIFICATIONS

CRANKING PER	RFORMANCE	CAPACITY	^A MINUTES		CAPACITY ^B A	MP-HOURS (Ah)		ENERGY (kWh)	INTERNAL RESISTANCE (m Ω)	SHORT CIRCUIT CURRENT (amps)
C.C.A. ^D @ 0°F (-18°C)	C.A. ^e @ 32°F (0°C)	@ 25 Amps	@ 56 Amps	5-Hr	10-Hr	20-Hr	100-Hr	100-Hr		
	_	430	160	169	186	204	225	1.80		—

CHARGING INSTRUCTIONS

CHARGER VOLTAGE SETTINGS (AT 77°F/25°C)					
SYSTEM VOLTAGE	87	24V	48V		
Bulk Charge	9.88	29.64	59.28		
Float Charge	9.00	27.00	54.00		
Equalize Charge	10.80	32.40	64.80		

Do not install or charge batteries in a sealed or non-ventilated compartment. Constant under or overcharging will damage the battery and shorten its life as with any battery.

CHARGING TEMPERATURE COMPENSATION

MADE IN THE

WITH T2 TECHNOLOGY

ADD	SUBTRACT
0.005 volt per cell for every 1°C below 25°C 0.0028 volt per cell for every 1°F below 77°F	0.005 volt per cell for every 1°C above 25°C 0.0028 volt per cell for every 1°F above 77°F
OPERATIONAL DATA	<u></u>

OPERATING TEMPERATURE	SELF DISCHARGE
-4°F to 113°F (-20°C to +45°C). At temperatures below 32°F (0°C) maintain a state of charge greater than 60%.	5 – 15% per month depending on storage temperature conditions.

RECYCLE RESPONSIBLY

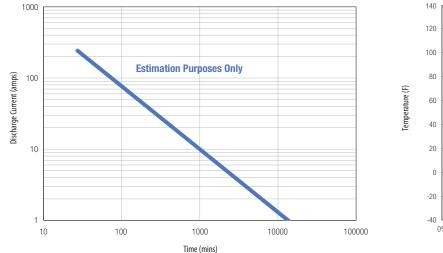


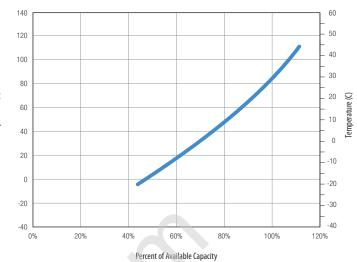
STATE OF CHARGE MEASURE OF OPEN-CIRCUIT VOLTAGE

PERCENTAGE CHARGE	SPECIFIC GRAVITY	CELL	8 VOLT
100	1.277	2.122	8.49
90	1.258	2.103	8.41
80	1.238	2.083	8.33
70	1.217	2.062	8.25
60	1.195	2.040	8.16
50	1.172	2.017	8.07
40	1.148	1.993	7.97
30	1.124	1.969	7.88
20	1.098	1.943	7.77
10	1.073	1.918	7.67

TROJAN RANGER 160 PERFORMANCE

PERCENT CAPACITY VS. TEMPERATURE





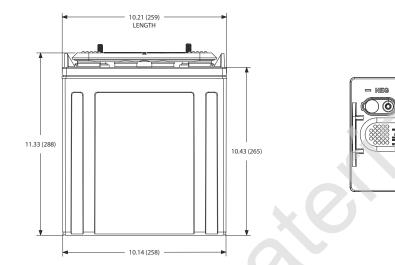
E. C.A. (Cranking Amps) - the discharge load in amperes which a new, fully charged battery can maintain for 30 seconds at 32°F (0°C) at a voltage above

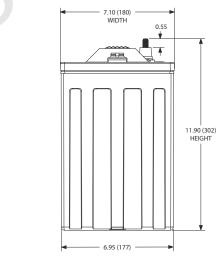
CAL (claiming runps) The doctary for an important many runp value of data in the run value of the manual of the doctary for an important of the doctary of the run value of the run value

POS 4

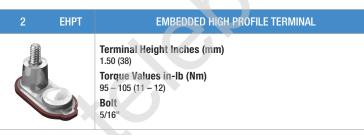
 $\mathbf{O}($

BATTERY DIMENSIONS (shown with EHPT)





TERMINAL CONFIGURATIONS[®]



The number of minutes a battery can deliver when discharged at a constant rate at 80°F (27°C) and maintain a voltage above A.

- To function of minutes in a voltage above 1.75 V/ceil. Capacities are based on peak performance. The amount of amp-hours (Ah) a battery can deliver when discharged at a constant rate at 80°F (27°C) and maintain a voltage above 1.75 V/ceil. Capacities are based on peak performance. В
- C. D. Dimensions may vary depending on type of handle or terminal. Batteries should be mounted with 0.5 inches (12.7 mm) spacing minimum.
- C.C.A. (Cold Cranking Amps) the discharge load in amperes which a new, fully charged battery can maintain for 30 seconds at 0°F (-18°C) at a voltage above 1.2 V/cell.



Designed in compliance with applicable BCI, DIN, BS and IEC standards. Tested in compliance to BCI and IEC standards.



800.423.6569 / +1.562.236.3000 / trojanbattery.com

RANGER 160.DS_020819

© 2019 Trojan Battery Company, LLC. All rights reserved. Trojan Battery Company is not liable for damages that may result from any information provided in or omitted from this publication, under any circumstances. Trojan Battery Company reserves the right to make adjustments to this publication at any time, without notice or obligation.

E. G.

H. Weight may vary.